

THE ECONOMICS OF TOBACCO FARMING IN



REVISED VERSION - 2017





COLOPHON

Published by the University of Zambia School of Medicine and the American Cancer Society.

Copyright ©2017 University of Zambia and the American Cancer Society.

This report was authored by:

Dr. Fastone Goma

Dean of the School of Medicine, University of Zambia (UNZA). Zambia project leader.

Dr. Jeffrey Drope

Vice President, Economic & Health Policy Research, American Cancer Society (ACS). Overall project leader.

Mr. Richard Zulu

Institute of Economic and Social Research, UNZA (retired)

Ms. Qing Li

Senior Analyst, Economic & Health Policy Research, ACS

Dr. Grieve Chelwa

Post-Doctoral Fellow, Harvard University

Dr. Ronald Labonté

Canada Research Chair & Professor, University of Ottawa

Mr. Johnny Banda

The following members of the core team for the overall project on the political economy of tobacco in Africa were involved in conceptualizing the project, including the survey instrument used in this report: Ms. Adriana Appau (McGill University), Dr. Raphael Lencucha (McGill University), Mr. Peter Magati (International Institute of Legislative Affairs – Kenya) and Dr. Donald Makoka (Centre for Agricultural Research and Development – Malawi).

Research reported in this publication was supported by the National Institute on Drug Abuse, the Fogarty International Center, and the National Cancer Institute of the National Institutes of Health under Award Number R01DA035158. The content is solely the responsibility of the authors and does not necessarily represent the official views of the National Institutes of Health.

Suggested Citation: Goma, F, J Drope, R Zulu, Q Li, G Chelwa, R Labonté, J Banda. 2017. *The Economics of Tobacco Farming in Zambia* (Revised version) Lusaka: University of Zambia School of Medicine and Atlanta: American Cancer Society.

TABLE OF CONTENTS

TABLES & FIGURES	٧
EXECUTIVE SUMMARY	1
INTRODUCTION	2
RESULTS	
SOCIO-DEMOGRAPHIC CHARACTERISTICS OF THE STUDY POPULATION	4
THE ECONOMICS OF GROWING TOBACCO	8
NON-LABOUR COSTS	9
LABOUR COSTS	10
PROFIT	11
WHY FARMERS GROW TOBACCO	13
CREDIT	14
SATISFACTION WITH THE SELLING PROCESS	16
FOOD SECURITY	18
PERSONAL ECONOMIC SITUATION	20
PATTERNS OF LAND OWNERSHIP	21
CHILD LABOUR	23
FUTURE OF GROWING	24
CONCLUSION	25
REFERENCES	26

TABLE OF CONTENTS

TABLE 1 SOCIO-DEMOGRAPHIC CHARACTERISTICS OF SURVEY RESPONDENTS	4
TABLE 2 NUMBER OF PEOPLE IN HOUSEHOLDS BY AGE GROUP	5
TABLE 3 MAIN SOURCE OF LIVELIHOOD	5
TABLE 4 TYPE OF TOBACCO FARMING ENTERPRISE	6
TABLE 5 AVERAGE PRODUCTION, PRICE AND INCOME	7
TABLE 5.1 NON-LABOUR COSTS IN USD - CONTRACT VS. INDEPENDENT FARMER	8
TABLE 5.2 NON-LABOUR COSTS IN USD - VIRGINIA VS. BURLEY TOBACCO GROWERS	8
TABLE 6 LABOUR NEEDS	9
TABLE 7 AVERAGE LABOUR COST IN USD	10
FIGURE 1 PROFIT PER ACRE IN USD	11
TABLE 8 TOBACCO HARVESTING AND SELLING DISCREPANCIES	11
FIGURE 2 REASONS FOR ENGAGING IN TOBACCO FARMING	12
FIGURE 3 RECRUITMENT INTO TOBACCO FARMING	13
FIGURE 4.1 DEMAND FOR CREDIT	13
FIGURE 4.2 SUPPLY OF CREDIT	14
FIGURE 5 WHO DO TOBACCO FARMERS OWE	14
TABLE 9 FARMER SATISFACTION WITH CLASSIFICATION OF TOBACCO LEAF	16
TABLE 10	16

FIGURE 6	
TOTAL HOUSEHOLD INCOME AGAINST ACTUAL MAIZE GROWN	1.0
(BIVARIATE PROBABILITY DENSITY FUNCTION, P.D.F.)	18
TABLE 11	
AGRICULTURAL ASSETS	19
TABLE 12	
TOTAL LAND OWNED (ACRES)	19
TABLE 13	
LAND UNDER CULTIVATION	20
TABLE 14	
LEGAL ENTITLEMENT OF LAND	20
TABLE 15	
CHILDREN WORKING IN TOBACCO CULTIVATION	21
CHILDREN WORKING IN TODACCO COLITVATION	2.

TOBACCO IS THE KEY INGREDIENT IN A SET OF PRODUCTS THAT IF USED AS SUGGESTED BY THE MANUFACTURERS WILL KILL CONSIDERABLY MORE THAN HALF ITS USERS.

Mitigating tobacco use should therefore be a cornerstone of any government's public health strategy. Yet, tobacco control consistently faces enormous opposition, often from opponents using arguments with a supposed economic logic.

The alleged harm to tobacco farmers from tobacco control policies has become one of the ubiquitous reasons promoted by the tobacco industry and its allies for governments to slow, stop or even reverse tobacco control efforts. Moving beyond the well substantiated logic that demand for tobacco leaf is driven by global, not country-specific, consumption – Zambia's tobacco control efforts will have little or no short-run effect on farmers – it is not at all clear if tobacco farming is even a livelihood worth pursuing for Zambians. Accordingly, in this report, we utilize a representative survey of nearly 500 tobacco farmers to examine their economic livelihoods.

In brief, we find that in the best-case scenario, the livelihood of a small-hold tobacco farmer is rarely an improvement on growing most other crops. In fact, in the vast preponderance of cases, growing tobacco is actually far worse than most agricultural livelihoods. The results of our research suggest that particularly the tobacco farmers who have signed contracts with leaf-buying companies to cultivate tobacco leaf are typically operating at a net loss when the principal (non-labour) inputs (which they borrow through their contracts) are subtracted from the sales of their tobacco leaf. The farmers usually end up in debt to the leaf-buying company, compelling them to

grow tobacco again the following season, precipitating or continuing a long and generally losing economic cycle for these households. To make this scenario even worse, tobacco growing is one of the most labour-intensive crops – if you include even a conservative estimate of labour costs, the plight of most tobacco farmers looks even more bleak. Most tobacco farmers would be better off putting their very hard work into other economic pursuits.

Zambia is a Party to the WHO Framework Convention on Tobacco Control, which compels parties to help tobacco farmers to find viable alternative livelihoods (Article 17). But it is much more than just the government's commitment to this international treaty, it is really about the government's commitment to economic development for all Zambians. The results of this research suggest strongly that finding and promoting alternative livelihoods for tobacco farmers should be a Zambian development priority in the coming years.

ONE OF THE MOST PREVENTABLE CAUSES OF PREMATURE DEATH IN THE **WORLD IS TOBACCO USE.**

More than six million deaths each year are attributable to using tobacco products, which is more than HIV/AIDS, tuberculosis and malaria combined (Forouzanfar et al., 2015). The World Health Organization predicts that this number will rise to 8.4 million deaths a year by 2020, and the preponderance of those most affected by this problem live in low- and middle-income countries (LMICs) (WHO, 2015).

Worldwide, there are almost 2 billion people who already smoke, or who will smoke when they reach adulthood, and more than half of all regular cigarette smokers are eventually killed by their habit — unless they guit. Even in middle age, stopping smoking prevents most of the risk of being killed by tobacco, and stopping earlier avoids almost all of it. There are two additional important elements to consider: age of initiation and the nature of addiction. The initiation of tobacco smoking occurs almost always early in life, typically by the age of 18. Unfortunately, the nicotine in tobacco products is one of the most addictive substances on this planet. Tobacco control then - including both getting people to quit and preventing others from starting – is one of the key public health challenges of the first half of the 21st century.

In Zambia, tobacco use prevalence in adult males is more than 20% (Zambia Demographic Health Survey, 2015). At 1.6%, it is lower in women, but the latest Global Youth Tobacco Survey (GYTS) and the most recent wave of the International Tobacco Control (ITC 2015) Project survey results indicate that a higher proportion of girls than boys in Zambia now use tobacco products, suggesting a major and potentially catastrophic shift (GYTS 2011; ITC 2015). These percentages equate to more than one million adult smokers and more than 56,000 child and youth smokers (tobaccoatlas.org). Moreover, tobacco is not just a health issue, it is also a development one. Buying tobacco instead of using resources to obtain other vital goods and

services like healthcare and education prevents families from rising out of poverty (Chelwa and Van Walbeek, 2014). In order to smoke 10 of the cheapest cigarettes per day, a Zambian of average income would have to spend nearly 20% of his or her income (tobaccoatlas.org).

Despite tobacco control's status as a public health "best buy" - it saves millions of lives and is relatively inexpensive – it continues to face stiff opposition in many countries, including in Zambia. One of the most common reasons against tobacco control efforts is the alleged threat to the economic livelihoods of tobacco farmers posed by these policies and activities. Even though it is well established empirically that demand for tobacco leaf is global and a country's tobacco control efforts are unlikely to affect tobacco farmers' livelihoods in the short term, this argument against tobacco control continues to resonate. Moreover, too little information exists about these livelihoods in most countries, with almost no information about Zambian farmers in particular. In reality, it is not even clear what kinds of livelihoods can be derived from growing tobacco leaves. It is therefore one of the central goals of this report to examine more systematically the economic livelihoods of Zambian tobacco farmers.

It is also important to note that Article 17 of the World Health Organization Framework Convention on Tobacco Control (WHO FCTC) - to which Zambia is a Party - obligates:

Provision of support for economically viable alternative activities Parties shall, in cooperation with each other and with competent international and regional intergovernmental organizations, promote, as appropriate, economically viable alternatives for tobacco workers, growers and, as the case may be, individual sellers

Knowing the context of tobacco farming will better equip policymakers to address the issue of generating viable alternatives to tobacco farming compelled by this article.

Though agriculture makes a relatively small contribution to the country's Gross Domestic Product (GDP), it employs the preponderance of people. In excess of 66% of Zambia's population relies on agriculture as a source of livelihood (Tembo and Sitko, 2013). Agriculture's

INTRODUCTION

contribution to GDP has steadily declined over the years representing broader structural changes in the economy. In 2001, agriculture's contribution to GDP stood at 16% but by 2012, it was 12% (ibid.). The contribution of the agriculture sector that excludes forestry and fishing was even lower at 7% in 2012.

Tobacco is one of a handful of export-oriented agricultural commodities in Zambia, along with cotton, tea, coffee and more recently, maize. In the 2012 season, the latest year for which we have comparable figures, tobacco production contributed 0.4% of GDP (Food and Agriculture Organization, 2015; World Development Indicators, 2015). The contributions to GDP of maize, cotton, coffee and tea were respectively 1.5%, 0.7%, 0.1% and 0.01% (ibid.). In the same year, Zambia produced a total of 34,000 tons of tobacco valued at \$98 million (Food and Agriculture Organization, 2015). On the other hand, total output of maize, cotton, coffee and tea was respectively 2.9 million tons, 260,000 tons, 6,500 tons and 900 tons (ibid). The value of production for maize, cotton, coffee and tea in 2012 was respectively \$390 million, \$180 million, \$17 million and \$2 million (ibid.).

The total area planted for tobacco in 2012 was 59,000 hectares (Food and Agriculture Organization, 2015). Most of the tobacco grown in Zambia, about 70%, is the flue-cured Virginia type and almost all of the rest is Burley (Tobacco Board of Zambia, 2015). Comparable figures of area planted for maize, cotton, coffee and tea were respectively 1.2 million hectares, 316,000 hectares, 7,000 hectares and 650 hectares (Food and Agriculture Organization, 2015; Tembo and Sitko, 2013). The number of small and medium scale farmers engaged in growing tobacco in 2012 was estimated at 10,000 (Tembo and Sitko, 2013). For maize, cotton and coffee comparable numbers for 2012 were respectively 1.2 million, 280,000 and 195 (ibid.).

In order to examine tobacco farmer livelihoods, a major individual-level economic survey of farmers was implemented in 2015, led by researchers at the University of Zambia School of Medicine, in collaboration with the American Cancer Society. Data collection interviews with 497 farmers were conducted during the period, 1-15 February, 2015. Training in data collection for 11 Research Assistants was conducted for 3 days prior to the fieldwork. The training included a field pre-test component after

which the survey instrument was modified to account for concerns raised. The study was conducted in six (6) districts of Zambia where tobacco is mostly grown by small- to medium-scale farmers, namely: Chipata and Lundazi in Eastern Province (197 farmers); Kapiri and Serenje in Central Province (84 farmers); and Kalomo and Choma in Southern Province (216 farmers). With the assistance of District Agriculture Coordinators (DACO), pockets of tobacco farmers were identified in each target district. Because agricultural authorities do not register tobacco farmers, there was not a pre-existing record of which farmers grow tobacco. Accordingly, after agricultural extension officers initially identified smallholder tobacco farmers in each major tobacco-growing sub-district, a snowball sampling method was used in which farmers identified other tobacco farmers within each of the selected sub-districts until the sample size goal of 500 survey respondents was met.

Four focus groups were also convened in February 2016 with farmers in the different regions, in which 30 tobacco farmers participated. Some of the findings from these focus groups are included in this report.

SOCIO-DEMOGRAPHIC CHARACTERISTICS OF THE STUDY POPULATION

Table 1 presents many of the key socio-demographic characteristics of the survey respondents. Most of the tobacco farmers interviewed were male (80.1%). Note, however, that farming is commonly a family activity, in which both males and females participate and this result does not necessarily accurately represent the proportion more broadly of who works on tobacco farms. Most farmers were between 36 and 60 years old, were married (82.5%) and had primary schooling (52.1%).

[1] T 1. SOCIO-DEMOGRAPHIC CHARACTERISTICS OF SURVEY RESPONDENTS

Socio-Demographic Characteristics of

Survey Respondents

CHARACTERISTICS	N = 497	PERCENT
PROVINCE		
Central	84	16.9%
Eastern	197	39.6%
Southern	216	43.5%
GENDER		
Male	398	80.1%
Female	99	19.9%
AGE (YEARS)		
< 21	9	1.8%
21 - 35	191	38.4%
36 - 60	297	59.8%
MARITAL STATUS		
Single	57	11.5%
Married Monogamous	347	69.8%
Married Polygamous	63	12.7%
Divorced	14	2.8%
Widowed	16	3.2%
EDUCATION		
No Education	20	4.0%
Primary	259	52.1%
Secondary	211	42.5%
Tertiary	7	1.4%
PRIMARY OCCUPATION		
Farming (Crop and Livestock)	478	96.2%
Salaried Employment	5	1.0%
Self-Employed (Off Farm)	2	0.4%
Casual Worker	2	0.4%
Business (Non-Farm)	8	1.6%
Other	2	0.4%
	1	

Table 2 presents data on household size. Tobaccogrowing households are larger compared to the national average of 5 (Central Statistical Office, 2012). Tobacco-growing households also tend to have larger household sizes when compared to the average for all agricultural households. The average household size for all agricultural households was estimated at 5.4 (Central Statistical Office, 2006). The median overall size was 8 persons, with an equal male/female split (4/4). Most household comprise a median number of household members of 3 aged in the range 19 to 64 years, suggesting that most household members were 18 years of age or under. This age composition is broadly consistent with the general Zambian demographic picture of a young population. [III T 2. NUMBER OF PEOPLE IN HOUSEHOLDS BY AGE GROUP

TABLE 2

Number of People in Households by Age Group

	TOTAL	GEN	GENDER AGI			AGE RANGE		ı
		F	M	< 5	5-10	11-18	19-64	> 65
Median	8	4	4	2	2	2	3	0
Minimum	1	0	0	0	0	0	0	0
Maximum	38	18	30	8	7	10	21	8

TOBACCO-GROWING HOUSEHOLDS ALSO TEND TO HAVE LARGER HOUSEHOLD SIZES WHEN COMPARED TO THE AVERAGE FOR ALL AGRICULTURAL HOUSEHOLDS.

Table 3 presents data on the main sources of livelihood of the survey respondents. 80% (400 of 500) respondents reported tobacco crop production as their primary source of livelihood. Of the respondents 71.2% (356 of 500) reported other crop production as their secondary source.

III T 3. MAIN SOURCE OF LIVELIHOOD

TABLE 3

Main Source of Livelihood

MAIN SOURCE OF LIVELIHOOD	PRIMARY	SECONDARY	THIRD
Crop Production (Tobacco)	400	90	7
Crop Production (Other Crops)	96	356	30
Natural Resources Sales	0	0	3
Pension	0	0	1
Petty Trading/Business	13	10	61
Beer Brewing	0	0	2
Formal Employment	2	0	3
Artisanal Skills	2	2	8
Gifts/Remittances	0	0	1
Casual Labour (Ganyu)	6	5	20
Livestock Production	7	12	136
		1 — 1	

RESULTS



Harvesting tobacco leaves. Photo R. Zulu

Of these farmers, 18.0% of the independent tobacco farmers grew the crop as members of a cooperative, while 73.5% of the contract tobacco farmers grew the crop as members of a cooperative. In terms of the type of tobacco cultivated, 69.6% of independent farmers and 63.7% of contract tobacco farmers grew Virginia tobacco. These numbers tally closely with those from the Tobacco Board of Zambia referenced above. All but seven of the remaining farmers grew Burley tobacco (3 contract farmers grew NDDF, 3 contract farmers grew SDF while one independent farmer grew NDDF). On average, it took the contract tobacco farmers 9.8 months to produce the tobacco, while it took the independent farmers 10.4 months. In terms of curing, 95.3% of the

Type of Tobacco Farming Enterprise

TYPE OF FARMER	NUMBER
Contract	331
Independent	130
Total	461



28%

RESULTS

independent farmers and 99.5% of the contract farmers reported having curing barns, and the most common method of curing the tobacco was by fire for both independent (39.8%) and contract (44.3%) farmers. In terms of experience, the independent farmers had an average of 6.6 years of growing experience, while contract tobacco farmers had an average of 9.2 years. While the survey results cannot reveal the precise reasons for both the above-average age of the farmers (>36, and older than the general population) and the relatively short tenure growing tobacco, we hypothesize that this dynamic is partly a consequence of structural reform programs that removed support to farmers growing mainly food crops (e.g. groundnuts, maize, etc.). The tobacco-buying companies entered the market during or shortly after this time and filled the void – a pattern that the broader increases in annual tobacco production corroborate. As the government increases the scope of subsequent programs like the Farm Input Subsidy Program (FISP), it will be important to see how farmers respond, particularly whether they return to growing crops more consistent with increasing food security.

In terms of the actual contracts, 69.8% of contract farmers reported that they were adequately informed about the contract into which they had entered, and 93.3% of them reported signing a formal, written contract with the tobacco-buying firms. About 14.2% of the tobacco farmers on contract were offered the possibility of getting a cash advance from the tobacco firm. Focus group participants also noted that one of the "reasons we get into a tobacco contract is that we help one another who are members in a contract," a reference to an arrangements whereby "if someone defaults [on their loan], liability is passed to other farmers who did not default, instead of them being personally liable." Such arrangements place the vast preponderance of risk on the tobacco farmers, and much less so on the leaf-buying firms.

III T 4. TYPE OF TOBACCO FARMING ENTERPRISE

AS THE GOVERNMENT INCREASES THE SCOPE OF SUBSEQUENT PROGRAMS LIKE THE FARM INPUT SUBSIDY PROGRAM (FISP), IT WILL BE IMPORTANT TO SEE HOW FARMERS RESPOND, PARTICULARLY WHETHER THEY RETURN TO GROWING CROPS MORE CONSISTENT WITH INCREASING FOOD SECURITY.

THE ECONOMICS OF GROWING TOBACCO

As illustrated in Table 5, on average, the surveyed tobacco farmers sold 1,272.1 kilograms of tobacco leaf in the 2013/14 season, but it diverged significantly between contract and independent farmers. Contract farmers sold an average of 1454.6 kilograms, while independent farmers sold an average of 863.2 kilograms.

Average incomes also varied between the groups. The overall average of tobacco-related income of the survey respondents was 8345.79 Kwacha (\$1464.18 US dollars using the Economist Intelligence Unit data of 2013 USD-KMW exchange rate), which accounted on average for 63.59% of total income. Contract farmers generated an average of 9431.04 Kwacha (\$1654.57 USD) tobacco-related income, which accounted on average for 68.78% of their total income (\$2,405.60); while for independent farmers, it was an average of 6094.78 Kwacha (\$1069. 26), which accounted on average for 47.69% of their total income (\$2,242.11).

The reported prices that farmers received for their tobacco leaf also diverged between the two groups. Tobacco leaf buyers typically offered contract farmers somewhat higher prices per kilogram – USD \$2.95 versus \$2.45 for independent farmers. Although some of our focus group farmers believed that the prices they received for their tobacco leaf were adequate or fair, the majority did not, including contract farmers. As one participant complained, "tobacco is killing us...the truth remains that we have not been paid well," with another noting that "tobacco was good when we started [but] for the past three years we have not been getting paid very well."

Some farmers chose not to answer the sales and income questions. There were valid responses from 62.2% (311 out of 500) of respondents for the quantity of sale question and 71.2% (356 out of 500) valid responses for the income question. Statistical tests suggest that the non-responses may not have been completely random. Farmers allocating more land for tobacco farming, with

larger household size, and those from Kalomo district in the Southern Province were observed to be significantly less likely to answer the quantity question, while contract farmers were significantly more likely to report their income than independent farmers.

III T 5. AVERAGE PRODUCTION, PRICE AND INCOME

TABLE 5

Average Production, Price and Income

	QUANTITY(KG) OF LEAF	AVERAGE PRICE (USD)	REPORTED TOBACCO INCOME(USD)
Contract	1454.6	2.95	1654.57
Independent	863.2	2.45	1069.26
All	1272.1	2.82	1464.18

NON-LABOUR COSTS

Farmers' non-labour costs are presented in Tables 5.1 and 5.2. Note that for the input costs, we include the principal variable costs such as tools, fertilizer, herbicide, pesticide and seeds, but not fixed costs such as land rental (where applicable – though importantly, land rental was not a large part of most farmers' production).

The results presented in Table 5.1 demonstrate that contract farmers have higher non-labour input costs than their independent counterparts, including in basic inputs such as fertilizer, pesticides and seeds (1); transport (2); and levies (3). In Table 5.2, the results indicate that growing Virginia tobacco is significantly more inputintensive per acre than growing Burley tobacco.

[1] T 5.1 NO N-LABOUR COSTS IN USD—CONTRACT VS. INDEPENDENT FARMER

[1] T 5.2 NON-LABOUR COSTS IN USD- VIRGINIA VS. BURLEY TOBACCO GROWERS

TABLE 5.1

Non-labour costs in USD— Contract vs. Independent Farmer

	(1) INPUT		(2) TRANSPORT		(3) LEVY	
	PER ACRE	PER KG	PER ACRE	PER KG	PER ACRE	PER KG
Contract	474.48	0.65	43.15	0.06	19.9	0.1
Independent	415.21	2.88	12.9	0.2	15.5	0.1
All	467.42	1.28	28.49	0.1	18	0.09

TABLE 5.2

Non-labour costs in USD— Virginia vs. Burley Tobacco Growers

	(1) INPUT		(2) TRANSPORT		(3) LEVY	
	PER ACRE	PER KG	PER ACRE	PER KG	PER ACRE	PER KG
Virginia	637.7	1	32.4	0	69.3	0.1
Burley	212.1	1.8	23.7	0.2	19.9	0
All	467.42	1.3	28.5	0.1	50.5	0.1

LABOUR COSTS

Tobacco farming is typically labour-intensive particularly for small-holder farmers (Kibwage, Odondo and Momanyi, 2009). As many of our focus group participants noted, "growing tobacco is hard and difficult," "there is a lot of labour that goes into growing the tobacco" especially considering that "the income is low." Accordingly, it is vital to evaluate the magnitude of farmers' efforts. Table 6 presents data on the average labour hours - combined total of all household members - needed to produce an acre and a kilogram of tobacco leaf. Note that the kilograms measure used in this table is the amount actually sold in the 2013/2014 season (not necessarily the amount produced, which is typically more because some tobacco is not sold for a variety of reasons, which can include poor quality). Labour hours from household members are slightly lower for contract farmers than individual farmers. III T 6. LABOR NEEDS

Based on 2013 monthly minimum wage data for Zambia from the International Labour Organisation, and using Zambian and EIU exchange rates, the average labour cost in USD contributed by household members is presented in Table 7. III T7. AVERAGE LABOR COST IN USD

While contract farmers have higher labour costs for hired labour per acre than independent farmers, they have lower labour costs for hired labour per kilogram of tobacco sold.

TABLE 6 Labor Needs

	LABOR	LABOR HOURS		
	PER ACRE	PER KG		
Contract	1376.3	2.0		
Independent	1444.6	26.9		
Virginia	1248.8	1.4		
Burley	1497.5	18.0		
All	1334.9	7.2		

Average Labour Cost in USD

	HOUSEHOL	D MEMBERS	HIRED LABOR		
	PER ACRE	PER KG	PER ACRE	PER KG	
Contract	918.0	1.3	340.6	0.4	
Independent	963.5	18.0	254.1	0.8	
Virginia	833.0	0.9	313.5	0.4	
Burley	998.8	12.0	285.3	0.9	
All	890.4	4.8	299.4	0.5	

PROFIT

We took the cost data to the next logical step by calculating profits per acre, which is effectively, revenues from selling tobacco leaf minus the total (non-labour) input costs. As the light green column on the left side of Figure 1 suggests, independent farmers on average made a small profit, roughly \$200 USD per acre. This amount is considerably smaller than for most of the provinces on which Tembo and Sitko report recently (2013). For example, for Central, they reported Virginia mean gross margins (a reasonable equivalent of the measure used here) of \$548/acre. Several other provinces were nearly as high, though Southern was less than \$100/acre (2013, p. 29).

Importantly, note the dark green bar on the left side of the graph, which indicates that contract farmers are actually losing money, contrasting markedly with Tembo and Sitko's findings. Note that they do not make a distinction between contract and independent farmers, but the findings here suggest a serious divergence from the data that they report, which draw from the Rural Agricultural Livelihoods survey. Possible explanations of the discrepancies include the volatile prices of tobacco, their use of a different sample of landowners that includes larger landowners making higher margins, and/or the input measure used here is more comprehensive.

In addition, considering the labour-intensive nature of tobacco growing, it is also useful to conceptualize profits when incorporating even a conservative estimate of the farmers' labour. When actual profit/acre is calculated to include personal and familial labour costs (outside labour is already included) using a very conservative valuation outlined in footnote 3, neither contract farmers nor independent farmers are making "profits." These dynamics are reflected in the columns on the right side of the figure. Even without accounting for unpaid household labour, and as one focus group member summarized, "the profit is little compared to the work you do." Another, referring to the contract farming system, acknowledged that "tobacco has profit," but "the ones that get the profit are the companies that we are in." Idi FIG 1. PROFIT PER ACRE IN USD

FIGURE 1 Profit per Acre in USD





Tending the tobacco field.

The results presented in Table 8 demonstrate a couple of important dynamics about buying and selling tobacco leaf. First, for contract farmers, they sometimes report selling more than they harvested. Anecdotally, in neighboring countries, farmers reported selling tobacco under their contracts that they had purchased from neighbors. Second, many independent farmers reported in the survey selling significantly less than they harvested. While there was no question in the survey asking for an explanation of this dynamic, in neighbouring Malawi, independent farmers have complained that they are discriminated against in the marketplace (Chinele 2015).

[1] T 8. TOBACCO HARVESTING AND SELLING DISCREPANCIES

Tobacco Harvesting and Selling Discrepancies

	HARVESTED (KG)	SOLD (KG)
Contract	1511.7	1606.7
Independent	1111.3	761.7

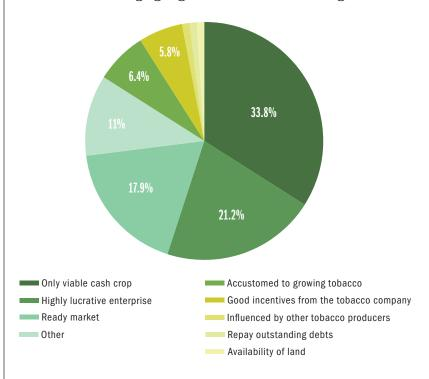
WHY FARMERS GROW TOBACCO

Particularly considering the findings highlighted in Figure 1 of a poor return on investment, one of the goals of the survey was to understand why farmers choose to grow tobacco, either instead of other crops and/or other economic activities, or in addition to them. As Figure 2 suggests, the greatest proportion of farmers grow tobacco because they viewed it as the most viable crop (33.8%), some considered it as "being a lucrative enterprise" (21.2%), some attributed it to the ready market (17.9%) while others thought that they are accustomed to growing tobacco (6.4%). Despite the diminishing returns noted by focus group participants, "tobacco is a cash crop" and "we have no other crop to grow that can give us money like tobacco," a reference to the 'pay day' cash the farmers and their families need. A surprisingly common reason farmers gave for needing such ready cash was "to pay for the school fees", that "us small scale farmers, we have a problem of taking our children to school because of lack of money." Even with low prices for tobacco leaf, "we continue to grow tobacco...to be able to pay for [our] children's school fees." An interesting implication here is that if schooling did not impose such costs, there may be less incentive for tobacco farmers to persist in an otherwise labour-intensive, low-profit enterprise.

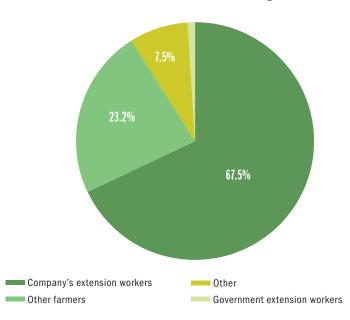
III FIG 2. REASONS FOR ENGAGING IN TOBACCO FARMING.

Since tobacco farming is relatively new to many parts of Zambia, the survey explored how tobacco farmers were recruited. As Figure 3 demonstrates, tobacco firms' extension workers recruit most of the farmers engaged in contract farming (67.5%). Note that these extension works do not work for the government, but instead, directly for the leaf-buying firms. III FIG 3. RECRUITMENT INTO TOBACCO FARMING

FIGURE 2 Reasons for Engaging in Tobacco Farming



Recruitment into Tobacco Farming



CREDIT

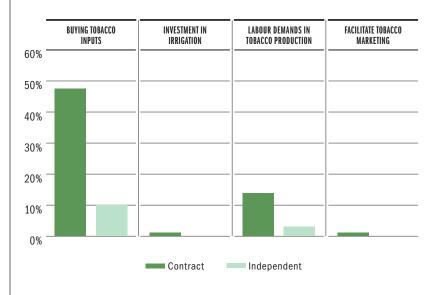
Figures 4.1 and 4.2 demonstrate that most farmers are seeking credit to purchase inputs. While there are several other reasons that farmers seek credit including to pay labour, non-labour inputs are the most important reason. Also, the results in Table 4.2 suggest that particularly independent farmers are not able to access the credit that they need, which helps to explain the attraction to contract farming. In Fig 4.1 Demand for CREDIT

FIG 4.2 SUPPLY FOR CREDIT

Demand for Credit—
The Percentage of Farmers Who Needed Credit



Supply of Credit—
The Percentage of Farmers Who Received Credit



The results in Figure 5 demonstrate that the most common lender to tobacco farmers is the leaf-buying companies. More than half of farmers report borrowing from the company with which they have a contract. Other common lenders included relatives (17%), neighbours (14%) and other farmers (12%). Notably, farmer clubs/ organizations rarely lent money to tobacco farmers.

III FIG 5. WHO DO TOBACCO FARMERS OWE

Of the 331 contract farmers surveyed, only 8.7 percent of respondents (29 farmers) reported selling tobacco outside of their contract. Only 1 respondent sold because they had an "urgent need for cash for critical inputs," including packaging materials and transportation. Six reported out-of-contract sales due to an "urgent need of cash for household use." If discovered, these contract violations could result in price and/or payment penalties for the farmer by the tobacco contractor. Three farmers reported out-of-contract sales due to no license to sell at auction floors. Finally, it is possible, perhaps even likely, that farmers under-report this dynamic in the survey fearing that they will be caught selling out of contract.

In general, many contract farmers reported that they had difficulty understanding their contracts. Roughly one third of contract farmers (107 out of 331) reported that they did not feel accurately informed about what was expected of them in the contract growing process.

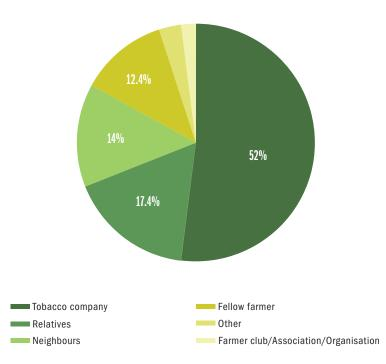
With this observed common dissatisfaction with contract farming and its seemingly unlucrative nature, we sought to examine why many farmers continue to choose this route, apart from the benefits of having inputs provided by the leaf-buying company. Moreover, in terms of considering how to move tobacco farmers to alternative livelihoods as WHO FCTC Article 17 obligates the government, understanding why farmers might enter into a contract is likely to be important information as the strategies to incentivize switching might differ from independent farmers.

To examine this complex dynamic, we employed CHAID decision tree analysis to identify the most important explanatory variables. The complete results are available in our online appendix* (Appendix A, Part B). The five most important variables were the Amount of tobacco harvested, Farming in Choma District, Household head

age, Proportion of income from tobacco farming, and Input costs. The analysis also identified specific subgroups of farmers who are more likely to choose contract farming. For example, two discrete sub-groups of farmers had a virtual 100% probability of choosing contract farming. The characteristics of group 1 were: tobacco harvest > 710kg, living in Choma District, comparatively higher input costs and lower household income. The characteristics of the second group were: smaller harvest, less experience growing tobacco, low transportation costs, higher proportion of income from tobacco growing (>62%), self-farming (ie., limited hired labour) and high input costs. Such profiles should help proponents of alternative crops to understand who is likely to be contracting with a leaf buyinxg company and consider the dynamic of that decision.

*http://www.cancer.org/research/we-conduct-cancer-research/economichealth-policy/reports.html

Who Tobacco Farmers Owe



SATISFACTION WITH THE **SELLING PROCESS**

In order to understand better the overall perception of farmers, the survey examined tobacco farmers' satisfaction with the process of selling their crops. First, as illustrated in Table 9, most farmers were not satisfied with the classification of tobacco leaf by the leaf buyer, irrespective of whether they were on contract (76.8%) or independent (78.3). The farmers' dissatisfaction with the outcomes of the grading system might be reflective of a monopsonist market structure whereby lots of sellers compete to sell to few buyers. In such a situation, the single-buyer monopsonist, on account of their market power, strives to insure that the market price is lower than would have been the case were there many buyers (Lin, 2015). III T 9. FARMER SATISFACTION WITH CLASSIFICATION OF TOBACCO LEAF

TABLE 9

Farmer Satisfaction with Classification of Tobacco Leaf

	LEVEL OF SATISFACTION		
	SATISFIED	NOT SATISFIED	
Contract	82	272	
Independent	26	94	
Total	108 22.8%	366 77.2%	

Please see

http://www.cancer.org/research/acsresearchersabout-the-economic-health-policy-research-program

WHEN THE TIME FOR CURING COMES AND YOU NEED TO DO EXTRA WORK THAT TIME WHEN YOU NO LONGER SLEEP THAT IS WHEN YOU CAN BE ABLE TO PAY **BACK THE DEBT.**

RESULTS

As the findings presented in Table 10 suggest, in terms of the pricing, farmers were even less satisfied. The vast preponderance of both independent tobacco farmers (87.5%) and contract farmers (83.9%) reported dissatisfaction with the prices that they received from tobacco leaf buyers. Idl T10. FARMER SATISFACTION WITH PRICING

As many participants in our focus groups explained, "tobacco pricing and selling is dependent on the buyer," and that "the ones who buy the tobacco...dictate the price, and there is nothing farmers can do about it because they do not have a voice." Others expressed concern that "the farmer does not even know whether he or she will be paid," and they are only told what they have earned "on the pay day." Some complained that the inputs they receive "on loan" under the contract farming system are "too expensive." One farmer spoke more bluntly: "As farmers we are being oppressed."

Dissatisfaction with the pricing system extends to what focus group participants saw as an increasing problem of tobacco farmer debt: "Repaying debt - that is a big problem!" As one farmer explained:

Sometimes what happens is that you can bail all the tobacco from your field and still not be able to completely repay the debt, and so you'll be forced by the company to grow that tobacco so that you repay the debt.

Another related debt to the hard labour of growing tobacco:

For you to pay back the debt you really have to work extra hard, put more efforts because tobacco need to be given a lot of attention you have to make sure that in a day you work in the tobacco field almost the whole day. Maybe you only rest during lunch, and when the time for curing comes and you need to do extra work that time when you no longer sleep that is when you can be able to pay back the debt.

TABLE 10

Farmer Satisfaction with Pricing

	LEVEL OF SATISFACTION		
	SATISFIED	NOT SATISFIED	
Contract	58	303	
Independent	16	112	
Total	74 14%	415 86%	

FOOD SECURITY

Some scholars have suggested that tobacco cultivation may be related – potentially negatively – to food security (Eriksen et al, 2015; Khisa, 2011). The results from the survey suggest that the dynamic is complex. Maize is the staple food in Zambia, and unsurprisingly, 492 out of 500 respondents reported this fact, while 485 reported that they grow their own maize. 135 farmers reported that the maize that they grew on their own land was not enough to last their family for the year and they had to purchase maize to make up the difference. Of these farmers, most reported that the maize they grew lasted their household between seven and nine months. Notably, this is the average length of time that maize lasts most households in Zambia (Fink et al., 2014). On one hand, this dynamic may suggest the possibility of food insecurity. On the other hand, it might demonstrate participation in the agricultural marketplace in which farmers choose to grow other commodities to sell (of these surveyed farmers, typically mostly tobacco) and with the money earned, they purchase maize. But, the qualitative results of this research mostly indicate food scarcity; as one focus group participant explained, "When they used to buy tobacco very well we had enough food, but now that they do not buy well it is difficult." Another farmer was more succinct, "This tobacco has brought us hunger," while another summarized, "the truth of the matter is that we do not have enough food to feed our families." Apart from the declining price offered for their tobacco leaf, part of the explanation is the labour-intensity of tobacco: "Most of the time we are found working in the tobacco field, by the time you realize you have to work also in the maize then it would be too late and at the end of the day you find that you have no food for your family."

As Figure 6 suggests, most farmers grow around the same amount of maize regardless of their income. In Appendix B, we show an additional figure that suggests that the overall size of a farmer's land also does not affect dramatically the amount of land they cultivate with maize. In other words, farmers with larger incomes and/or land plots were not necessarily growing more maize, but instead were allocating proportionally more land to the

cash crop, tobacco leaf. We speculate that many farmers grow some maize for overall food security in case their cash crop does poorly or fails, but appear to purposely not grow all of the maize necessary to feed the household for 12 months and instead allocate land to the cash crop. These results are important, but preliminary, and more research on both crop selection decisions and household calorie intake is necessary to explore this dynamic better (for example, how much does calorie intake vary with the amount of land owned/cultivated and/or income).

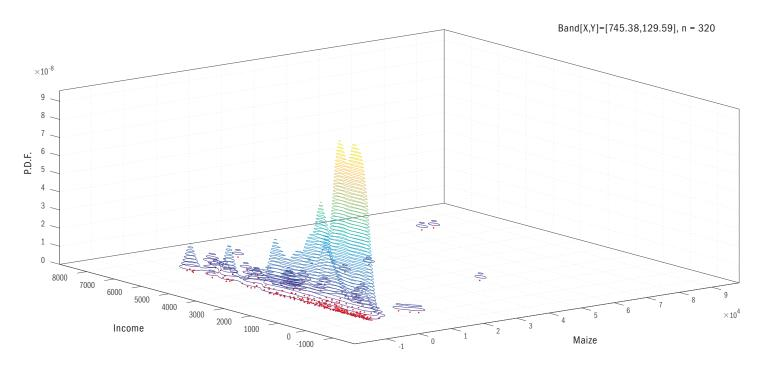
In a further effort to understand the relationship between tobacco growing and food security, we employed a CHAID tree model. From a policy perspective, this information will help decision-makers to understand who is more or less likely to be food secure. As a dependent variable, we used the results from the survey question, "Does the food (maize grown by farmer) last you the whole year." The five most significant variables were Hours of Labour Used per Acre, Age of the Household Head, Total Household Income, Amount of Tobacco Harvested, and Tobacco Price per Kilogram. Availabe in our online appendices* (Appendix A, Part C), we have included the probabilities of a series of discrete groups that are more and less likely to be food secure. For example, age and experience appear to matter because older farmers (>36) who work on labour-intensive farms (>1027 hours/acre) with low tobacco yields and low overall incomes actually have a higher probability of being secure in terms of the amount of maize grown to feed their families.

III FIG 6. TOTAL HOUSEHOLD INCOME AGAINST ACTUAL MAIZE GROWN (BIVARIATE PROBABILITY DENSITY FUNCTION)

*http://www.cancer.org/research/we-conduct-cancer-research/economichealth-policy/reports.html.

RESULTS

FIGURE 6 Total household income against actual maize grown (bivariate probability density function, P.D.F.)



MOST FARMERS GROW AROUND THE SAME AMOUNT OF MAIZE REGARDLESS OF THEIR INCOME... WE SPECULATE THAT MANY FARMERS GROW SOME MAIZE FOR OVERALL FOOD SECURITY IN CASE THEIR CASH CROP DOES POORLY OR FAILS, BUT APPEAR TO PURPOSELY NOT **GROW ALL OF THE MAIZE NECESSARY TO FEED THE HOUSEHOLD FOR 12 MONTHS AND INSTEAD ALLOCATE** LAND TO THE CASH CROP.



Barns for curing Virginia tobacco leaf.

PERSONAL ECONOMIC **SITUATION**

Beyond farmers' incomes - both tobacco and nontobacco - the survey also sought to evaluate the general economic situation of the farmers. Owning agricultural assets such as cattle (51.7%), an ox-plough (46.1%) and wagon (34.6%) are critical to increased productivity because these assets either can generate income or can directly help in farming, and are presented in Table 11.

T 11. AGRICULTURAL ASSETS

Agricultural Assets

ITEM	NUMBER OF FARMERS WHO OWN THIS ASSET PERCENT	
Chickens	402	80.9%
Cattle	257	51.7%
Ox-plough	229	46.1%
Goats	211	42.5%
Wagon	172	34.6%
Pigs	113	22.7%
Jack	47	9.5%
Sheep	29	5.8%
Tractor	18	3.6%

PATTERNS OF LAND **OWNERSHIP**

The median size of the land owned by both independent and contract tobacco farmers appears to be the same at 10 acres, as illustrated in Table 12 below. Notably, for Zambia as a whole, the average landholding per small to medium scale farming household is about 4 acres (Tembo and Sitko, 2013), which suggests that small-holder tobacco farmers tend to have more land on average than many other types of farmers. $\[\underline{\textbf{III}} \]$ 112. TOTAL LAND OWNED (ACRES)

The patterns of land use reported in Table 13 compare quite closely with those from other surveys. For example, using data from a nationally representative survey, Tembo and Sitko (2013) found that the average tobacco farmer utilized about 1.8 acres of land for tobacco cultivation. For other crops, land utilization sizes were as follows: 2.5 acres for maize, 2.8 acres for cotton and 1 acre for coffee (ibid.). [11] T 13. LAND UNDER CULTIVATION

TABLE 12

Total Land Owned (Acres)

	MEDIAN	MINIMUM	MAXIMUM
Contract Farmer	10.0	1.0	80.0
Independent Farmer	10.0	0.5	75.0

Land Under Cultivation

		MEDIAN	MINIMUM	MAXIMUM
Contract Farmer	Total Cultivation	5.0	0.5	80.0
	Tobacco Cultivation	1.5	0.5	12.5
Independent Farmer	Total Cultivation	4.5	0.3	42.5
	Tobacco Cultivation	1.0	0.3	20.0

The survey examined closely the type of land ownership of tobacco farmers, which is presented in Table 14. Most respondents identified their land as freehold/inherited/ purchased at 65.8%. III T 14. LEGAL ENTITLEMENT OF LAND

Some farmers also rented additional land. A total of 43.2% (216 out of 500) of farmers reported renting land to cultivate. On average these renters rented 0.65 acres, and typically this added 9.9% extra acreage to what they owned. Contract farmers on average rent 0.69 acres and independent farmers on average rent 0.59 acres. Older respondents and independent farmers were significantly less likely to rent.

Legal Entitlement of Land

CATEGORY	NUMBER	PERCENT
Freehold /Inherited/ Purchased	237	65.8%
Communal	56	15.6%
Owned with title deed	21	5.8%
Settlement scheme by government	19	5.3%
Other	17	4.7%
Owned with allotment letter	6	1.7%
Leasehold	4	1.1%
Total	360	100%

Drying barns for Burley tobacco leaves.



CHILD LABOR

There has been significant regional and international concern about children working in tobacco growing, particularly around missing school (Otanez et al, 2006) and also health issues around green tobacco sickness (McBride et al, 1998). As the results in Table 15 suggest, nearly a quarter of respondents (22.5%) reported that children were engaged in tobacco production activities on their farms, with harvesting and weeding reported as the two most common activities. As one farmer explained, "the sort of work they [children] do is when you are harvesting, they'll be there to pluck the leaves and put them into sacks." Very few farmers reported that children were working during school hours, though self-reporting is not likely completely reliable since young children are supposed to attend school during the mandatory hours and there is stigma attached to keeping young children from school. Basic labour economics is a major reason why children work: "...because we do not have the money to pay people to do some of the work we just given the children the work they are able to do," even while knowing that "children are not supposed to work in tobacco field." Referring back to the cash-crop status of tobacco as essential to their children's education, "we put in money for school, we need to make returns."

III T 15. CHILDREN WORKING IN TOBACCO CULTIVATION

TABLE 15 Children working in tobacco cultivation

TASKS RELATED TO TOBACCO CULTIVATION	TOTAL CASES- HELP OF CHILDREN	TOTAL CASES- DURING SCHOOL TIME
Harvesting	69	6
Weeding	64	7
Watering of Nursery	58	5
Planting	58	3
Land Preparation	52	5
Fertilizer application1	50	11
Nursery Preparation	47	6
Nursery Sowing	47	3
Banding	46	2
Fertilizer application 2	36	6
Baling/Packaging	32	2
Fertiliser Application-Nursery	29	5
Grading	26	6
Drying shed preparation	21	3
Drying/curing	21	1
Chemical Application	12	2
Chemical application	11	1

FUTURE OF GROWING

At the end of the survey, the respondents were asked to consider the future of growing tobacco. The results suggest that a large proportion of tobacco farmers -60.1% – are considering a switch from tobacco to another crop. Similarly, 51.2% of farmers in the survey reported that they do not envision themselves growing tobacco in the next five years.

The policymakers charged with helping tobacco farmers to find alternative livelihoods need information on how to best approach this challenging set of tasks. To assist this process, it would be helpful to know which farmers are most seriously considering switching as they may be the proverbial "low-hanging fruit" to target first with good alternative livelihood options and policies. Accordingly, we used multivariate analysis to identify which discrete sub-groups of farmers would be most likely to switch from tobacco to other crops. We employed both a decision tree method and linear regression to examine this question. The complete results are available in our online appendices* (Appendix A, Part A), but we will summarize some key findings here. First, the CHAID tree analysis revealed the most important variables to be: Growing Virginia,

Living in Choma, House Head Age, Wage Paid to Hired Labour, and Experience of Growing Tobacco. The analysis also identified several discrete groups that demonstrate particularly high probabilities of being open to switching (>95%). For example: Virginia tobacco growers, who live in Choma District, are relatively new to tobacco farming (< 3.5 years), who pay little or nothing to transport their tobacco to market, and have high input costs (>1838) are highly likely to consider alternatives to cultivating tobacco leaf. Similarly, a subset similar to above but with lower input costs and more land (>4.25 acres) are also highly likely to switch. Similarly, the analysis identifies the groups much less likely to switch. When deciding how to allocate resources to alternative livelihoods, knowing who will switch and will resist is highly valuable.

Focus group participants were also clear: "The government should make a plan on how they can provide markets for other crops, so that we are saved from tobacco." Such a plan would need to include guaranteeing inputs for other crops, to incentivize tobacco farmers who receive such inputs from their contract companies to consider switching to alternatives. As one tobacco farmer implored, "if only the government would look at us..."

*http://www.cancer.org/research/we-conduct-cancer-research/economichealth-policy/reports.html.

60.1% OF TOBACCO FARMERS ARE CONSIDERING A SWITCH FROM TOBACOO TO ANOTHER CROP... 51.2% DO NOT ENVISION THEMSELVES GROWING TOBACCO IN THE **NEXT FIVE YEARS.**

THE RESULTS OF THIS RESEARCH DEMONSTRATE THAT TOBACCO FARMING IS **NOT A LUCRATIVE ECONOMIC** LIVELIHOOD FOR MOST FARMERS.

It appears to be particularly difficult for contract farmers - now the vast majority in Zambia - who enter into legal agreements that frequently may doom them to a cycle of perpetual debt and difficulty moving to a different pursuit that is healthier and more prosperous (agricultural or otherwise). Ironically, one of the reasons that farmers choose to contract is the perceived availability of credit (i.e., not needing cash to pay for inputs at the beginning of the season) and the certainty of being able to sell even, apparently, if it turns out that the terms of the sale are very poor. Of course, before signing the contract, there is no guarantee of even a minimum price. For most independent farmers, they are scratching out a living that is rarely better than other crops, often at the expense of their health and land since tobacco growing can cause green tobacco sickness (Arcury and Quandt, 2006) and the cultivation of tobacco being very fertilizer-, pesticideand herbicide-intensive puts enormous strain on the land and surrounding environment (Eriksen et al, 2015).

In recent years, Zambia's government – like many others – has appeared to believe that tobacco is a viable economic development strategy. It has even provided incentives for tobacco manufacturing and processing (Lencucha et al, 2015). But not only does to bacco bring enormous harm to human health in myriad ways, tobacco farming appears to be stunting, not helping, economic development in the Zambian context. In the coming years, Zambia's government would be wise to reconsider the recent support for tobacco production and instead seek viable livelihoods that would help industrious Zambians. Part of this strategy must include better access to credit and helping to develop improved markets for other types of

agricultural (and non-agricultural) products. The results of this research unequivocally show that tobacco farmers demonstrate enormous resolve to work their land, often for almost unfathomable numbers of hours - imagine the rewards for both farmers and the Zambian economy more broadly if these Herculean efforts were put towards healthier and more prosperous economic pursuits.

REFERENCES

African Development Bank Group. 2011-2015 Country Strategy Paper. November, 2010.

Arcury T, S Quandt. 2006. Health and social impacts of tobacco production. Journal of Agromedicine 11, 3-4.

Central Statistical Office (Zambia). Living Conditions Monitoring Survey (LCMS). 2004.

Central Statistical Office (Zambia). Censuses of Population, 1980, 1990, 2000 and 2010.

Central Statistical Office (Zambia), Census 2010.

Central Statistical Office, Ministry of Health and ICF International. 2014. Zambia Demographic and Health Survey 2013-14. Rockville, Maryland, USA: Central Statistical Office, Ministry of Health, and ICF International.

Chelwa G, C Van Walbeek. 2014. Assessing the causal impact of tobacco expenditure on household spending patterns in Zambia. Economic Research Southern Africa Working Paper 453.

Chinele, J. 2015. Malawi Tobacco Going Up in Smoke. Mail & Guardian, November 20, 2015. Available at http://mg.co.za/article/2015-11-20-00malawi-tobacco-going-up-in-smoke. Last accessed, December 7, 2015.

Eriksen, M, J Mackay, N Schluger, F Islami, J Drope. 2015. The Tobacco Atlas. Atlanta: American Cancer Society and New York: World Lung Foundation.

Fink G, B Jack BK, F Masiye. 2014. Seasonal credit constraints and agricultural labour supply: Evidence from Zambia. NBER Working Paper 20218.

Food and Agriculture Organization, FAO Statistics Database, 2015.

Forouzanfar M et al. 2015. Global, regional, and national comparative risk assessment of 79 behavioural, environmental and occupational, and metabolic risks or clusters of risks in 188 countries, 1990-2013: a systematic analysis for the Global Burden of Disease Study 2013. The Lancet 386, 10010: 2287-2323.

Global Youth Tobacco Survey (GYTS) Country Report (Handout), CDC, 2008.

Khisa, G. 2011. Tobacco production and food security in Bungoma District, Kenya: Effect of Tobacco production on household food security in Malakisi Division Bungoma District, Kenya. Saarbrücken, Germany: Lambert Publishing.

Kibwage J, A Odondo and G Momanyi. 2009. Assessment of livelihood assets and strategies among tobacco and non tobacco growing households in south Nyanza region, Kenya. African Journal of Agricultural Research 4, 4: 294-304.

Lencucha R, J Drope, R Labonte, R Zulu, F Goma. 2015. Investment incentives and the implementation of the Framework Convention on Tobacco Control: evidence from Zambia. Tobacco Control. Online first, July 1, 2015.

Lin, C. 2015. Exploitation in monopsony. Theoretical Economics Letters 5. 494-502

McBride J, D Altman, M Klein, W White. 1998. Green tobacco sickness. Tobacco Control 7: 294-98.

Otanez M, M Muggli, R Hurt, S Glantz. 2006. Eliminating child labour in Malawi: a British American Tobacco corporate responsibility project to sidestep tobacco labour exploitation. Tobacco Control 15: 224-30.

Prevalence of Tobacco Use among Students Aged 13.15 Years in Association of Southeast Asian Nations (ASEAN) Member States, 2000-2006

Tembo S. and N Sitko 2013. Technical Compendium: Descriptive Agricultural Statistics and Analysis for Zambia. Lusaka: Indaba Agricultural Policy Research Institute.

Tobacco Board of Zambia, Presentation by CEO of Tobacco Board of Zambia, 2015

World Development Indicators Database, 2015.

WHO Report on the Global Tobacco Epidemic 2008, The MPOWER Package, Geneva: WHO, 2008

World Health Organization. 2015. "Tobacco." Available at: http://www.who.int/trade/glossary/story089/en/.

Zulu, R., Siziya, S., Nzala, SH., Tobacco smoking prevalence among in-school adolescents aged 13-15 years, Global Youth Tobacco Survey (GYTS), 2007

Complete appendix available online at:

*http://www.cancer.org/research/we-conduct-cancer-research/economichealth-policy/reports.html.